

GOVERNMENT OF KARNATAKA

DEPARTMENT OF HEALTH & FAMILY WELFARE

COVID-19

MEDIA BULLETIN

DATE: 10-03-2023

The first case of Corona Virus infection, which has caused a pandemic resulting in catastrophic health implications and human miseries throughout the globe, was detected in state on 08.03.2020. It was a case of international traveler returning to Bengaluru Urban.

A robust surveillance system with elaborate contingency plan is in place for limiting the spread of the disease.

In the fight against COVID-19 pandemic an effective intervention in the form of COVID vaccination has been implemented in Karnataka since January 16th 2021 as per Government of India operational guidelines.

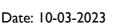
The state is addressing the ongoing challenge of COVID 19 through the 5 pillars of Management i.e., "Test- Track- Treat- Vaccinate and Adherence to COVID Appropriate Behaviour".

1	Today's Discharges	67
2	Total Discharges	4033837
3	Today's Tests Conducted	3700
4	Total Tests Conducted	70179260
5	New Cases Reported Today (09.03.2023, 00:00 to 23:59)	81
6	Total Active Cases	468
7	Today's Deaths Reported	0
8	Total Covid Deaths	40270
9	Total Positive Cases	4074617
10	Positivity Rate for the day (09.03.2023, 00:00 to 23:59)	2.18%
11	Weekly Total Positivity Rate [#]	2.84%
12	Case Fatality Rate (CFR) for the day (09.03.2023, 00:00 to 23:59)	0.00
13	Weekly Case Fatality Rate [#]	0.16%


From 04-03-2023 to 10-03-2023

		CUMULATIVE						
SI. No	Intl Airport	No of Intl flights	No of passengers	Passenger tested	Result Recived	Positive Reports	Positive (Mar -2023)	Positive since 2020
1	Bengaluru	25	3621	79	97	0	2	3623
2	Managaluru	6	633	14	0	0	0	678

	Particulars	Cumulative
Α	Total Passengers screened at Air ports	2529213
В	Total Passengers tested at Airports	76707









Source: CoWIN	l Portal district wise	report
	Day 783 (till 3:30 PM)	Cumulative (16.01.2021 to 10.03.2023)
Achievement of HCW 1st dose	0	766653
Achievement of HCW 2nd dose	0	767122
Achievement of HCW Precaution Dose	0	545197
Achievement of FLW 1st dose	0	946409
Achievement of FLW 2nd dose	0	949620
Achievement of FLW Precaution Dose	0	610688
Achievement of 12-14 years 1st dose	2	2325148
Achievement of 12-14 years 2nd dose	0	2150664
Achievement of 15-17 years 1st dose	1	2816397
Achievement of 15-17 years 2nd dose	0	2719810
Achievement of 18-44 years 1st dose	7	29396523
Achievement of 18-44 years 2nd dose	4	29576098
Achievement of 44-59yrs 1st dose	0	11601236
Achievement of 44-59yrs 2nd dose	0	11776610
Achievement of above 60 years 1st dose	0	7321560
Achievement of above 60 years 2nd dose	0	7450845
Achievement of 18+ years Precaution Dose	7	6713601
Achievement of 60+ years Precaution Dose	0	3711250
Achievement of > 45 years 1st dose	0	18922796
Achievement of > 45 years 2nd dose	0	19227455
Total 1st dose administered	10	55173926
Total 2nd dose administered	4	55390769
Total Precaution Doses administered	7	11580736
Total Achievement	21	122145431
Severe AEFIs	0	2
Serious AEFIs	0	23

LABORATORY DATA

	1	1 1 11	00 02 0002
rest	aone	aetalis	-09-03-2023

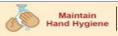
Date	Rapid Antigen Detection Test	RT PCR & Other methods	Total Test
Today	1696	2004	3700
Cumulative Total (For 2023 till today)	156477	292235	448712
Cumulative Total (For 2022)	3165442	9977684	13143126
Cumulative Total (For year 2021)	6954678	35436679	42391357
Cumulative Total (for year 2020)	3726803	10469262	14196065
Cumulative Total (Tilldate)	14003400	56175860	70179260

	Genome Sequencing COVID -19 Variants identified till date.									
SI.		March 20	21- Dec-2021	Jan-2022	?- Dec-2022	Jan	-Feb-2023	Grand Total		
No.	VoC/VoI	VOC reported	% contribution	VOC reported	% contributio n	VOC reported	% contribution	VOC reported	% contribution	
1	Alpha	156	3.50%	-	-	-		156	0.79%	
2	Beta	8	0.20%	-	-	-		8	0.04%	
3	Delta & its Sublineages	4027	90.70%	599	4.02%			4626	23.60%	
4	Others (ETA/kappa/ pango)	184	4.10%	961	6.45%	88	41.50%	1233	6.31%	
5	Omicron of Which	66	1.50%	13319	89.50%	124	58.40%	13509	69.11%	
5a	BA 1.1.529	62	93.90.%	1809	13.58%	2	1.60%	1873	13.86%	
5b	BA1	4	6.10%	132	0.99%			136	1.01%	
5c	BA2	-		9904	74.53%	8	6.40%	9912	73.30%	
5d	BA3	-	-	19	0.14%			19	0.14%	
5e	BA4	-	-	102	0.76%	0		102	0.75%	
5F	BA5	-	-	1132	8.49%			1132	8.37%	
	(i) XBB			221	1.65%	114	91.90%	335	1.63%	
	Total	4441		14879		212		19532		

^{*}Data received from SSU.









Programmatic Updates

Mental Health Counselling Data (held on 09.03.2023)

No of patients counselled	Cumulative No of patients counselled
2	2808018

1	Karnataka has operationalised State Control Room & District Control Room for real time monitoring, address
	COWIN portal issues, AEFI queries and media scanning.
02	"Corona Watch" Mobile AP-P- can be downloaded from https://covid19.karnataka.gov.inln this app you can see
	the spots visited by Positive Patients up to 14 days Prior to testing Positive. Also, it shows the nearest First
	Respondent Hospitals and Helpline numbers.
03	During the COVID-19 lockdown period, for assisting public on fever, cold, cough & respiratory Problems
	a unique helpline Number 14410 called "Apthamitra" has been started by Government of Karnataka. 210 lines
	have been reserved for receiving calls of COVID-19.
04	To know the Result of the Covid test using SRF ID, please followthe link-
	https://www.covidwar.karnataka.gov.in/service1

Appeal to Public: Any individual who has been in personal contact with COVID-19 infected person must remain in Home Isolation irrespective of having any symptoms or not. Also, should self-notify if symptomatic to nearest Government Hospital or free call "Aptamitra" Helpline 14410. Follow COVID appropriate behavior such as maintain personal hygiene, wear mask covering both nose and mouth, use tissue paper/handkerchief while coughing or sneezing, frequently wash hands with soap and water or use hand sanitizer, maintain social distance and avoid attending mass social gatherings etc.,

All the Guidelines and Advisories are available at State Health and Family Welfare Department Website:

https://karunadu.karnataka.gov.in/hfw/kannada/Pages/covid-19.aspx

Govt. of Karnataka Official COVID-19 Information Website:

http://covid19.karnataka.gov.in

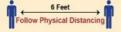
Date: 10-03-2023

COVID-19 Vaccination Program Information:

	District wise COVID-19 vaccination coverage																				
									LO.03.2023, 3:30 PM (Source: District wise coverage in CoWIN I Achievement of 12-14 Achievement of 15-17 Achievement of 18-44 Achievement of 45+ years						N Portal) Achievement	Achievement		+			
	District	Achievem	ent Health C	are Worker	Achievem	ent Front Li	ine Worker	yє	ars	ye	ars	ye	ars	Achievement	of 45+ years	of 18+ years	of 60+ years		I otal Ac	hievement	
il.No.		1st Dose	2nd Dose	Precaution Dose	1st Dose	2nd Dose	Precaution Dose	1st Dose	2nd Dose	1st Dose	2nd Dose	1st Dose	2nd Dose	1st Dose	2nd Dose	Precaution Dose	Precaution Dose	1st Dose	2nd Dose	Precaution Dose	Total Doses Administered
1	BBMP	210431	207280	99789	382052	373681	146748	297485	254634	361866	356108	5758973	5673868	2678542	2645464	846722	402673	9689349	9511035	1495932	20696316
2	Belagavi	44528	44845	38293	69155	69213	56499	188091	177662	232788	227724	2093249	2142162	1438683	1477869	408697	292396	4066494	4139475	795885	9001854
3	Mysore	40382	40875	27151	36042	36593	21804	109409	108266	135339	134858	1389158	1409772	1035511	1056068	509287	216949	2745841	2786432	775191	6307464
4	Bellary	22180	22599	20199	21523	21523	14633	126598	119998	157176	151503	1304893	1325520	749176	770578	404866	142773	2381546	2411721	582471	5375738
5	Tumkur	22971	23071	19934	20666	21978	14541	90168	81739	100682	97151	1077507	1079289	914909	928243	185985	113582	2226903	2231471	334042	4792416
6	Kalaburgi	23725	24007	14425	25978	26079	17282	120383	105082	151095	129137	1159555	1183568	658624	685824	154612	77833	2139360	2153697	264152	4557209
7	Vijayapura	16706	16991	12781	27566	27575	23902	100525	98473	118089	106921	1036558	1015798	640368	645098	253924	124411	1939812	1910856	415018	4265686
8	Dakshina Kannada	50266	48863	30221	14149	14562	12270	71765	67971	96011	95114	946337	955110	707647	712649	115692	89950	1886175	1894269	248133	4028577
9	Dharwad	22160	22259	19827	18317	18856	20101	74375	64792	84028	79647	902948	908848	567542	583076	186570	94079	1669370	1677478	320577	3667425
10	Hassan	17500	17788	14432	18297	18898	13927	51464	49004	60606	58282	734311	741692	610340	623356	239684	186420	1492518	1509020	454463	3456001
11	Bagalkot	18111	18325	14015	26216	26195	14267	81931	71988	93039	88739	841115	838744	538130	544685	148263	91863	1598542	1588676	268408	3455626
12	Mandya	15343	15590	14152	14442	15038	13655	54427	51484	60344	59909	691623	715261	633306	653055	254385	187866	1469485	1510337	470058	3449880
13	Raichur	14963	15297	13450	11493	11952	12244	86775	82066	82595	81068	874105	882356	465394	475558	206949	78311	1535325	1548297	310954	3394576
14	Bangalore Urban	35048	34254	21038	28908	30727	29192	56462	50752	62395	61672	950365	931869	388678	378099	231010	66281	1521856	1487373	347521	3356750
15	Chitradurga	13633	14283	14926	30005	29676	33502	60740	54835	75408	73273	701028	706883	541264	549511	166037	134435	1422078	1428461	348900	3199439
16	Shimoga	23172	22800	14406	18198	18050	9741	58274	49861	72266	70070	736031	731616	555689	562897	166946	81249	1463630	1455294	272342	3191266
17	Bidar	13603	13864	11780	22583	22960	16999	73134	67095	87232	85291	739640	764312	487462	510320	117480	79173	1423654	1463842	225432	3112928
18	Davanagere	15959	15944	11748	15943	16331	8424	54102	53396	79832	79130	697429	705373	519648	532566	198551	103088	1382913	1402740	321811	3107464
19	Kolar	14830	15157	13878	17451	18127	19243	55059	51971	76044	72652	721707	750053	452199	470947	204214	130735	1337290	1378907	368070	3084267
20	Haveri	9738	9896	8819	9053	9505	8477	59515	59135	76739	73329	727793	730010	460341	471159	128549	77299	1343179	1353034	223144	2919357
21	Koppal	10231	10364	11131	12269	12634	12547	67181	66480	84049	82476	626507	621332	355389	366640	213341	90153	1155626	1159926	327172	2642724
22	Uttar Kannada	15452	15548	13495	11067	11394	9333	44645	44058	57304	56262	575223	578275	472861	482341	131428	95681	1176552	1187878	249937	2614367
23	Udupi	24295	24330	19030	7315	7576	6916	35901	35876	49362	48965	510660	506901	463478	463261	146958	149997	1091011	1086909	322901	2500821
24	Chikkaballapur	9716	9921	9147	10770	11066	8874	44788	43144	59063	58221	546842	546750	417652	425497	200090	95205	1088831	1094599	313316	2496746
25	Yadgir	6255	6430	6433	17768	17816	12801	63198	52338	63322	58143	529629	547831	290156	306072	184143	59924	970328	988630	263301	2222259
26	Bangalore Rural	11354	11622	10572	17601	18590	16416	39917	37791	41387	40119	513249	553636	297419	298340	165766	54409	920927	960098	247163	2128188
27	Ramanagara	9262	9593	9106	12908	13422	13476	34080	31281	40087	38895	450501	463213	357906	365748	140828	121132	904744	922152	284542	2111438
28	Chikamagalur	10132	10319	8757	7874	8249	4976	33889	33572	42414	42261	423084	435203	379090	383993	131137	76231	896483	913597	221101	2031181
29	Gadag	10371	10528	9201	8980	9233	7034	41930	38755	59185	57720	487443	480970	313461	317798	89456	62202	921370	915004	167893	2004267
30	Chamarajanagar	7992	8112	7255	7017	7222	6481	30428	28833	32327	31756	427974	419891	351596	357697	114833	93019	857334	853511	221588	1932433
31	Kodagu	6344	6367	5806	4803	4899	4383	18509	18332	24323	23414	221086	229992	180335	183046	67198	41931	455400	466050	119318	1040768
	Total	766653	767122	545197	946409	949620	610688	2325148	2150664	2816397	2719810	29396523	29576098	18922796	19227455	6713601	3711250	55173926	55390769	11580736	122145431

Date: 10-03-2023









	Districtwise Abstract of COVID-19								
SI. No	District Name	Today's Positives	Total Positives	Today's Discharges	Total Discharges	Total Active Cases	Today's Reported Covid Deaths	Total Covid Deaths	Death due to Non-Covid reasons
1	Bagalakote	0	41209	0	40840	0	0	369	0
2	Ballari	1	117435	2	115626	20	0	1787	2
3	Belagavi	0	101831	0	100823	0	0	1006	2
4	Bengaluru Rural	2	80401	0	79481	8	0	912	0
5	Bengaluru urban	52	1878661	52	1861342	327	0	16991	1
6	Bidar	0	30062	0	29638	0	0	420	4
7	Chamarajanagara	0	44381	0	43842	0	0	528	11
8	Chikkaballapura	0	56202	0	55737	2	0	462	1
9	Chikkamagaluru	0	58088	0	57679	2	0	407	0
10	Chitradurga	1	46624	5	46377	5	0	242	0
11	Dakshina Kannada	1	137209	0	135343	4	0	1852	10
12	Davanagere	1	58189	0	57560	1	0	628	0
13	Dharwada	0	86405	0	84986	3	0	1409	7
14	Gadag	0	30699	0	30359	1	0	339	0
15	Hassana	1	145855	0	144541	3	0	1309	2
16	Haveri	0	27238	0	26563	0	0	675	0
17	Kalaburagi	2	77681	3	76775	15	0	891	0
18	Kodagu	2	50897	1	50540	2	0	354	1
19	Kolara	2	64271	0	63596	8	0	667	0
20	Koppala	0	41592	0	41046	1	0	545	0
21	Mandya	0	102471	1	101759	0	0	712	0
22	Mysuru	1	234064	0	231482	9	0	2573	0
23	Raichuru	0	46334	0	45964	1	0	369	0
24	Ramanagara	1	31332	0	30981	2	0	349	0
25	Shivamogga	9	84776	0	83584	45	0	1146	1
26	Tumakuru	0	160880	0	159656	1	0	1223	0
27	Udupi	0	96461	0	95911	0	0	550	0
28	Uttara Kannada	5	72073	3	71248	6	0	819	0
29	Vijayapura	0	41234	0	40711	1	0	522	0
30	Yadagiri	0	30026	0	29814	1	0	211	0
31	Others*	0	36	0	33	0	0	3	0
	Total	81	4074617	67	4033837	468	0	40270	42











Annexure – I

			Today's Discharges
Sl.No	District Name	Total	Patient Number*
1	Bagalakote	0	0
2	Ballari	2	4130579 4130581
3	Belagavi	0	0
4	Bengaluru Rural	0	0
5	Bengaluru Urban	52	4130354 4130400 4130412 4130420 4130429 4130443 4130444 4130453 4130397 4130438 4130460 4130463 4130475 4130482 4130487 4130488 4130496 4130513 4130515 4130519 4130594 4130599 4130600 4130606 4130611 4130614 4130619 4130393 4130536 4130547 4130548 4130550 4130553 4130538 4130542 4130459 4130560 4130563 4130568 4130085 4130212 4130485 4130527 4130625 4130628 4130731 4130419 4130455 4130638 4130668 4130763 4130636
6	Bidar	0	0
7	Chamarajanagara	0	0
8	Chikkaballapura	0	0
9	Chikkamagaluru	0	0
10	Chitradurga	5	4130578 4130633 4130635 4130652 4130691
11	DakshinaKannada	0	0
12	Davanagere	0	0
13	Dharwada	0	0
14	Gadag	0	0
15	Hassana	0	0
16	Haveri	0	0
17	Kalaburagi	3	4130416 4130440 4130584
18	Kodagu	1	4130166
19	Kolara	0	0
20	Koppala	0	0
21	Mandya	1	4130709
22	Mysuru	0	0
23	Raichuru	0	0
24	Ramanagara	0	0
25	Shivamogga	0	0
26	Tumakuru	0	0
27	Udupi	0	0
28	Uttara Kannada	3	4130799 4130803 4130804
29	Vijayapura	0	0
30	Yadagiri -	0	0
	Total	67	

^{*} Patient numbers are State P Code

Annexure – 2

Date: 10-03-2023

No COVID-19 Death reported today.



